

D500122TC / D501522TC D502022TC / D502522TC

Antioch® Tub & Shower Trim Kit / Shower Only Trim Kit

SPECIFICATIONS

Features/Benefits



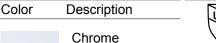
- Diverter on Tub Spout (D500122TC/D502022TC Only)
- Requires Gerber Treysta[®] Rough-In, G00GS50 Series (Horizontal Inputs) or G00GS52 Series (Vertical Inputs), Sold Separately
- Includes Treysta® Ceramic Disc Pressure Balance Cartridge
- Includes Mono Round® 3 1/2" Single Function Showerhead, D460052 (1.75 gpm) or D460053 (2.0 gpm)
- 1.75 gpm (6.6 L/min) Max Flow @ 80 psi (D500122TC/D501522TC Only)
- 2.0 gpm (7.6 L/min) Max Flow @ 80 psi (D502022TC/D502522TC Only)
- 6" Metal Shower Arm, D481136
- 5 1/2" Tub Spout, D606225 (D500122TC/D502022TC Only)
- Finish-Matched Deep Wall Kit, D113001, Sold Separately
- Finish-Matched Shallow Wall Kit, GA663B11, Sold Separately



Available Color/Finishes

Standards & Certifications

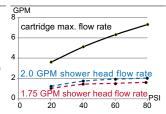
Flow Rate

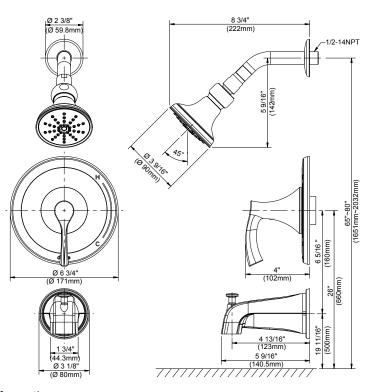


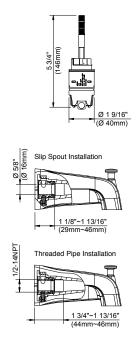
Please see danze.com or current price list for available finishes.
Finish is defined by additional suffix.











| Submittal | Information: |
|-----------|--------------|
|-----------|--------------|

| Name: | Contractor: |
|-----------|-------------|
| Location: | Contact #: |