

VITREOUS CHINA

TOILET **DF-20-118**



MAXWELL® DUAL FLUSH ErgoHeight™ 16 1/2" High Elongated Toilet

12" Rough-in

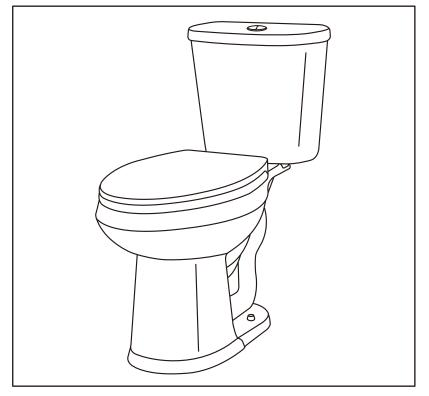


Features:

- Dual Flush 1.1/1.6 gpf (4.0/6.0 Lpf)
- High Efficiency Toilet (HET)
- ADA, Elongated Front Bowl
- Glazed Trapway
- Reverse Trap
- Front Jet Flushing Action
- Top Mounted, Two-button Actuator
- Syphonic Flush Action Keeps Bowl Clean
- Available in White and Biscuit
- 2 Bolt Caps
- Seat not included

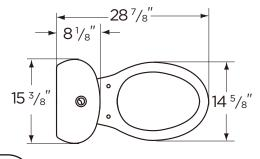
Dimensions:

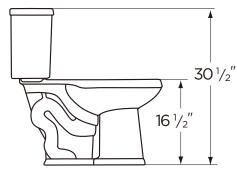
Height30 1/2"
Width15 ³ / ₈ "
Depth28 7/8"
Rough-in12"
Water Surface from Rim 6"
Trapway1 3/4"
Water Surface10 $\frac{3}{8}$ " x 7 $\frac{3}{4}$ "
Water Seal2 1/4"
Shipping Weight 71.5 lbs



Specifications: Bowl—#SE-21-128 Elongated Bowl

Tank-#DF-28-190





THIS FIXTURE QUALIFIES
ACCORDING TO ASME TEST
PROCEDURES AS A HIGHEFFICIENCY WATER CLOSET
WITH AN AVERAGE CONSUMPTION
OF 1.28 gpf (4.8 Lpf) OR LESS.



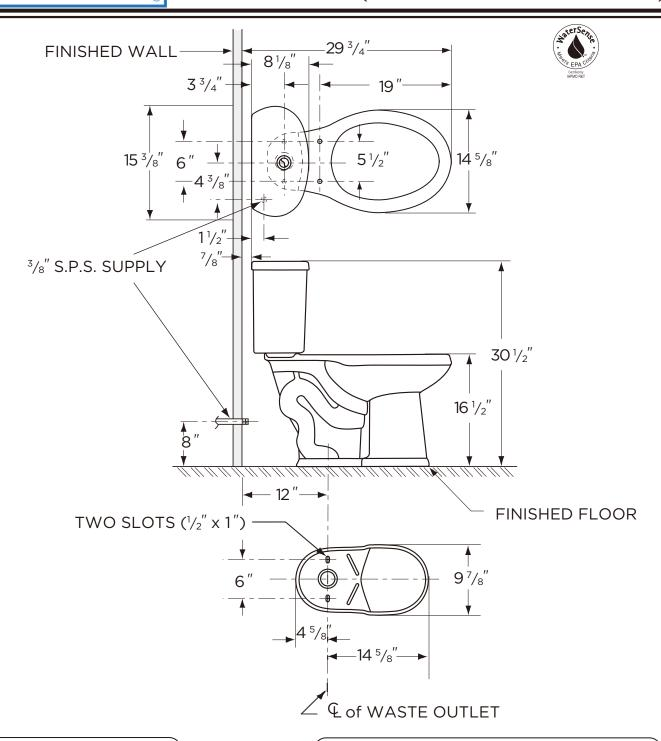


www.gerberonline.com

Job Name	
Date	
Model Specified	
Quantity	
Customer	
Contractor	
Architect/engineer	

GERBER

DF-20-118 16 1/2" High Elongated, 12" Rough-in (Bowl SE-21-128 with Tank DF-28-190)



NOTES:

All dimensions are in inches.

Illustrations may not be drawn to scale.

IMPORTANT:

Dimensions of fixtures are nominal and may vary within the range of tolerances established by ASME Standard A 112.19.2.

THIS FIXTURE QUALIFIES ACCORDING TO ASME TEST PROCEDURES AS A HIGH-EFFICIENCY WATER CLOSET WITH AN AVERAGE CONSUMPTION OF 1.28 gpf (4.8 Lpf) OR LESS.

VITREOUS CHINA TOILET