

# Serif® Drop-in Bathroom Sink K-2075-4

#### **Features**

- 4-inch center faucet holes.
- Oval basin.
- Overflow drain.
- Coordinates with other products in the Serif collection.

#### Material

Vitreous china.

#### Installation

Drop-in

#### **Recommended Products/Accessories**

K-8998 P-Trap



ADA CSA B651 OBC

#### Codes/Standards

ASME A112.19.2/CSA B45.1 ADA ICC/ANSI A117.1 CSA B651 OBC

#### **KOHLER® One-Year Limited Warranty**

See website for detailed warranty information.

#### **Available Colors/Finishes**

Color tiles intended for reference only.

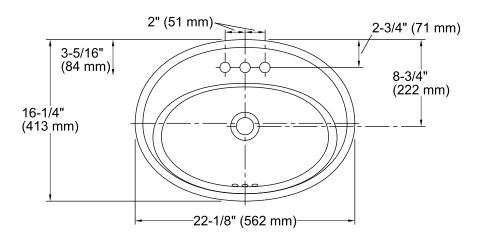
Color	Code	Description
	0	White
	96	Biscuit
	47	Almond
	NY	Dune
	95	Ice™ Grey
	G9	Sandbar
	7	Black Black™

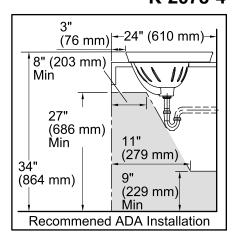


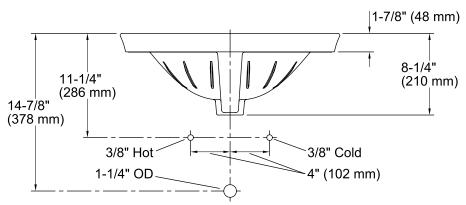


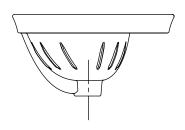
### **Serif**®

## Drop-in Bathroom Sink **K-2075-4**









#### **Technical Information**

All product dimensions are nominal.

Bowl configuration: Single Installation: Drop-in

Bowl area (Only): Length: 16-7/8" (429 mm)

Width: 10-1/8" (257 mm)

Water depth: 4-7/8" (124 mm)

Number of deck holes: 3

Faucet hole spacing: 4" (102 mm)
Faucet hole(s): 1-1/4" (32 mm)
Drain hole: 1-3/4" (44 mm)

Template: 1014189-7, required, included

#### **Notes**

Install this product according to the installation instructions.

NOTICE: Countertop manufacturer or cutter must use the cut-out template provided with the product, or a current one provided by Kohler Co. (call 1-800-4-KOHLER). Kohler Co. is not responsible for cutout errors when the incorrect cut-out template is used.

ADA, OBC, CSA B651 compliant when installed to the specific requirements of these regulations.

